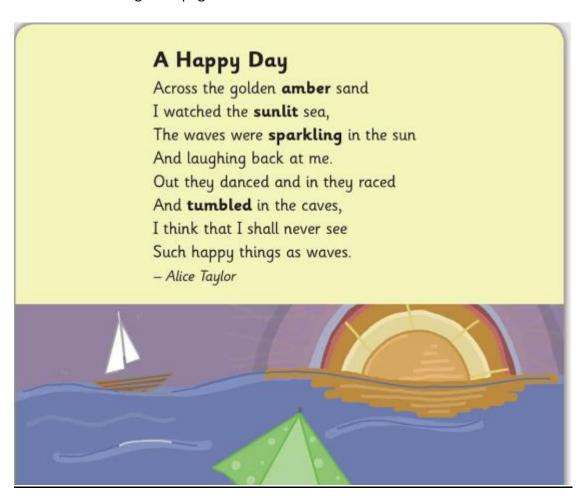
Hi everyone! I hope you all had a great weekend! Here is your work for this week.

Do your best ©

An Luan

ENGLISH (BÉARLA)

- 1. Poem A Happy Day. Listen to the poem, read it, making sure that you say each sound and letter. There are many words beginning with 'th' make sure you pronounce them correctly.
- 2. Handwriting full page



MATHS (MATA): - as assigned by Mr. Ryan

SCIENCE AND GEOGRAPHY

Read p. 52 Rocks
Watch to find out more about the Taj Mahal in India https://www.youtube.com/watch?v=I6i8cLXPGQE

Activity: Use your copy or a sheet of paper and list the different types of rocks inside and outside your house. Use the examples in the book to help you. Look at the roof, walls, footpaths or patios, outdoor buildings, fireplaces, etc.

Optional: Go for a look at the granite picnic table on the riverbank near the Old Mill or the viaduct, which is made of squared rubble limestone.

GAEILGE: Aimsir (Weather)

- 1. Cén Saghas Lae atá ann? (What type of day is it?) Féach ar leathanach 118 agus 119 (Look at page 118 and 119). Éist leis an scéal (Listen to the story)
- 2. Léigh an scéal (Read the story)
- 3. Learn the words in the pictures. Use the picture to help you find the meaning

Scáth gréine, spéaclaí gréine, lóis, culaith shnámha, canna oráiste, uachtar reoite, trá, deatach, simléar, stad an bhus, scáth fearthainne, fear sneachta, sneachta

Carraig = rock Locháín = puddles Deatach = smoke Biríni seaca = icicles

19. Cén Saghas Lae Atá Ann?


A Léigh an scéal.



Lá breá atá ann. Tá sé te agus grianmhar. Tá an chlann ag an trá. Tá Neasa, Rossa agus Clíona ag súgradh san fharraige. Tá culaith shnámha ar gach páiste. Tá Séimí ina shuí ar an gcarraig. Tá sé ag ithe uachtair reoite. Tá Gordó ag ithe uachtair reoite freisin. Tá Mamaí ina codladh faoin scáth gréine. Tá spéaclaí gréine ar Dhaidí.



Lá gaofar atá ann. Tá na héadaí ar an líne. Tá duilleoga ag titim ar an talamh. Tá deatach ag séideadh ón simléar. Tá cóipleabhar Neasa ag séideadh sa ghaoth. Tá Gordó ag rith ina dhiaidh.



An Mháirt

ENGLISH (BÉARLA)

- 1. Comprehension Read about 'Rocks in the Natural Environment' in Small World Geog. and Science p. 53 and answer the questions in part A on p.54
- **2.** Watch this video about Ayers Rock (Uluru). Uluru is made of Sandstone. https://www.youtube.com/watch?v=biuYA54nb7Y

3. Activity: Use Google Earth to find the Giant's Causeway, Co. Antrim, which is made of basalt columns, or The Burren, Co. Clare, which is one of the largest limestone areas in Europe.



The Giant's Causeway, Co. Antrim



The Burren, Co. Clare

Optional: Video about coal mining https://www.youtube.com/watch?v=iN6LvH_4Q3g

MATHS (MATA) – as assigned by Mr Ryan

GAEILGE:

- 1. Éist leis an scéal arís (Listen to the story again)
- 2. Léigh an scéal arís (Read the story again)
- 3. Answer the following questions orally

Cad atá á dhéanamh ag Séimí? Tá Séimí...

Cad atá á dhéanamh ag Gordo (an madra)? Tá Gordo ag...

Cad atá á dhéanamh ag Mamaí? Tá Mamaí ...

Cad atá á dhéanamh ag Colm? Tá Colm ...

Cad atá á dhéanamh ag Clíona? Tá Clíona ...

PΕ

Let's get fit for June!

Log on to https://www.youtube.com/channel/UCNxdHHRxBYtV2pjZR67lTXg

Pick a video that you have not done and exercise for 30 minutes. The options are Boxercise, Zumba, Fun and Fitness, and Yoga.

Help us to become Ireland's Fittest School and win €1000 sports equipment for the school by uploading a clip of the 10-second challenge in the comments section of the video on Facebook, Twitter, Instagram, YouTube or Twitter. Don't forget to tag the school @KilmacPrimary.

You can do these sessions as many times as you like this week.

An Chéadaoin

ENGLISH (BÉARLA)

1. Procedural Writing tells someone how to do something. For example, how to make a ham and cheese sandwich, how to play badminton, how to draw a penguin or how to make silage.

For procedural writing, you need ingredients or equipment and a method (how to do it).

I have included an example below.

Rules:

- You should list the ingredients or equipment required. If you are making a
 cake, you use ingredients. If you are playing badminton, you need
 equipment.
- The sentences usually begin with an imperative (bossy) verb put, pour, lift, strike, etc.
- You can also add adverbs such as carefully, slowly, etc.
- Number each step in the method section.

Activity: I want you to pick one of the topics above or one of your own and write the instructions or procedure.

Procedure (Instructions)

Example

How to Make a Banana Shake

You will need:

- 1/2 glass milk pitcher (jug)
- 1 banana
- bowl
- · 1 egg
- fork
- 2 scoops ice cream glass

Method

- Pour the milk into the pitcher.
- 2 Carefully break the egg into the milk.
- 3 Peel the banana and mash it with a fork in the bowl.
- 4 Add the banana to the milk.
- 5 Add the ice cream.
- 6 Beat the mixture with the fork until it is smooth.
- 7 Pour the mixture into the glass.
- 8 Clean up the mess.
- 9 Drink your banana shake.

Copyright 2003 © Steve Moline (Black Cockatoo). Downloaded from www.k-8visual.info

GAEILGE

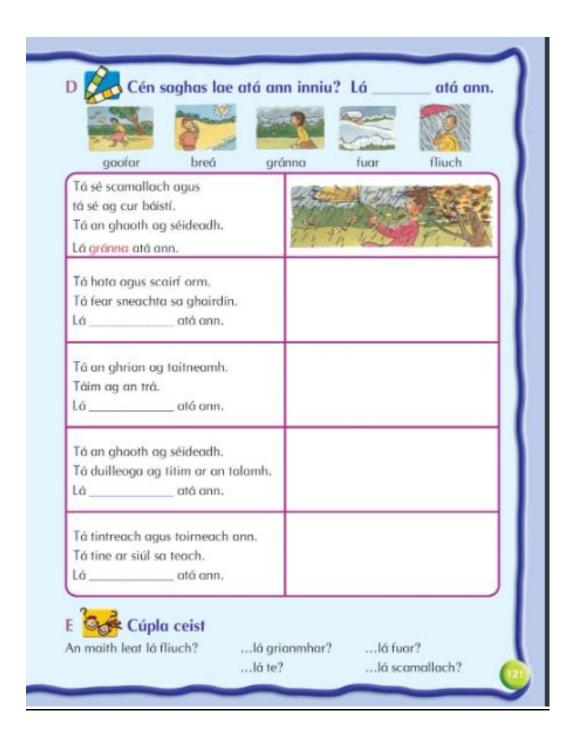
1. Lch 121 Líon na bearnaí agus tarraing na pictiúir (P. 121 Fill in the gaps and draw pictures). Lá gránna = an awful day

An maith leat lá fliuch? Do you like a wet day? Ní maith liom lá fliuch. An maith leat lá grianmhar? Do you like a sunny day? Is maith liom lá grianmhar.

RELIGION

- -It is important to forgive others when they say sorry. God does not want us to fight with our siblings, parents and friends. Sometimes people make mistakes and it is important to forgive others just as God forgives us.
- -Say your prayers every day and night. Say the Our Father and notice the line which states 'forgive us our trespasses, as we forgive those who trespass against us.'
- -Grow in Love p. 85-87 (God Calls Us to Forgive Others). You can log in to Grow in Love online at https://app.growinlove.ie/en/login using the following:

Email: trial@growinlove.ie
Password: growinlove



SESE


Read about the Aboriginals in Australia https://www.worldbookonline.com/kids/home#article/ar830159

Use the materials in your learning packs to create some Aboriginal style art.

Example:



The following are some of the symbols they use:



An Déardaoin

ENGLISH (BÉARLA)

- 1. Word Study (Better English p.122). Look up any unknown words in your dictionary
- 2. Reading Small World Geog. and Science p. 54 and 55

OPTIONAL: Complete the investigation on p. 56

MATHS (MATA) – as assigned by Mr. Ryan

GAEILGE:

Éist leis an focail (Listen to the words). Do p. 122 (below) Match the sentences in part G and fill in the blanks in part F.

Verbs: Bhí (was / were), Rith (ran), D'ith (ate), Tháinig (came), Thit (fell), Chonaic (saw), Phioc (picked).

PE Live video at 12pm – you can do it later if you miss it

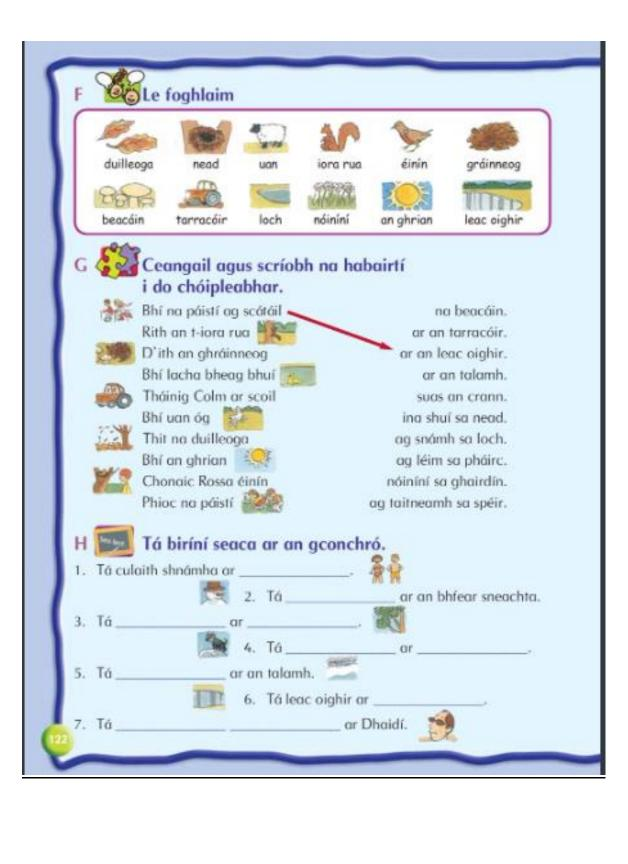
Let's get fit for June!

Log on to https://www.youtube.com/channel/UCNxdHHRxBYtV2pjZR67ITXg

Do the live video or pick a video that you have not done before. The options are Boxercise, Zumba, Fun and Fitness, and Yoga.

Help us to become Ireland's Fittest School and win €1000 sports equipment for the school by uploading a clip of the 10-second challenge in the comments section of the video on Facebook, Twitter, Instagram, YouTube or Twitter. Don't forget to tag the school @KilmacPrimary.

You can do these sessions as many times as you like this week.



An Aoine

ENGLISH

1. Check-up (Better English p. 123)

MATHS – as assigned by Mr. Ryan

MATHS Revision and ART

Watch the following video created by Ms Creed and complete your masterpiece when you have finished watching. Send it to me and I will show Ms Creed what wonderful work you are doing.

https://drive.google.com/file/d/1-6w7vz4q5iiq5i9SG8bb4NLOLP7TWuVK/view

I hope you have a fabulous weekend!

Mrs. Walsh ©